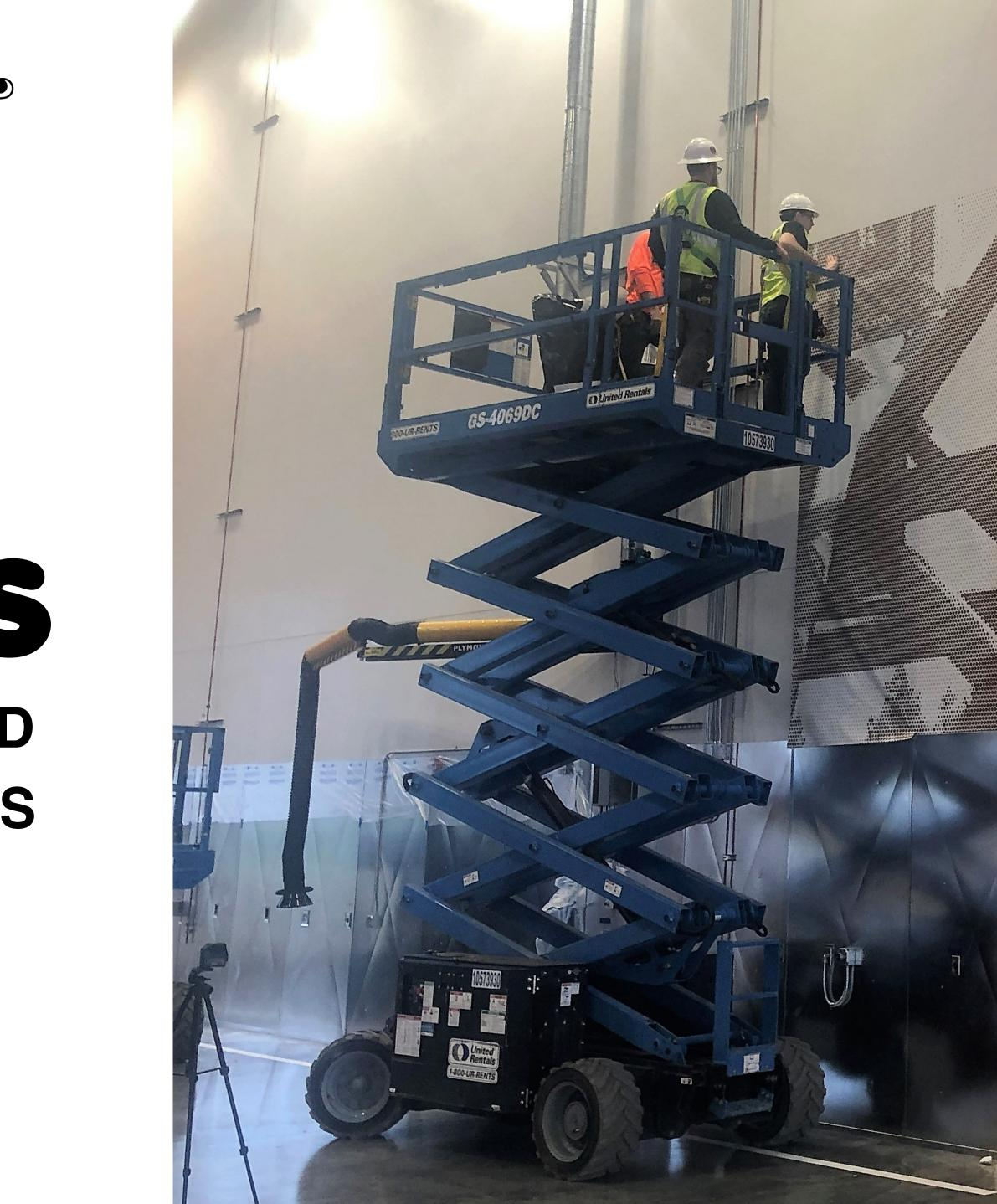
PHOTO/220TM

INSTALL SUGGESTIONS WALL PAINTS, PRIMERS & ADDED ASSURANCE ON VARIOUS WALLS







SUGGESTIONS

With the new trend in paint additives (anti-microbial, anti-stain, anti-mold) and the recommended wait of 30 days on a newly painted wall, we have gathered a few shortcuts and added protection, as needed, at your discretion.



Installers like to secure the top of large panels by priming a border at the top of the wall and continue the border a bit down the sides.





Suggestion: Pour on plate and use sponge, as squeezing the bottle can get messy.

94 Tape Primer

FOR INDUSTRIAL OR PROFESSIONAL USE ONLY.

Net 1 U.S. Gallon/3,78 L





*Strong tack. Use light coat and apply wet.



*Installers suggest the below primers that enhance the adhesive tack.







If not painting on drywall, use suggested primer.



Behr Premium Plus Interior Flat Paint & Primer





Ultra-Durable Water-Borne Acrylic Interior/Exterior SATIN

Break-Through! V51-V Satin Clear

C. PRIMER.

Need to paint the wall and cannot wait 30 days? With these, you will only need to wait about 7 days.

